

#### © 2018 Stacey Jones at Simple Living. Creative Learning







All rights reserved. No part of this book may be reproduced, stored or transmitted in any form by any means without prior permission of the publisher.

This workbook is licensed for personal/family use only.

#### YOU MAY:

- Use these files for personal use only.
  - Use in your personal classroom
- Download the files to your personal computer.
- Print as many copies as you would like to use for your personal use.
- Direct other to our website: <a href="https://simplelivingcreativelearning.com">https://simplelivingcreativelearning.com</a>

#### YOU MAY NOT:

- Edit any of these printables.
- Share the files with anyone else.
- Store or sell them on any website.
  - Claim them as your own.
- Print and sell or distribute them to others

#### **Graphics and Fonts:**



# Antonyms

Page 4 What is an Antonym

Page 5 Antonym Poster

Pages 6-11

These cards can be used as

- \* flashcards: hold up a card and the student can say the antonym
- \* memory game cards: print out two copies and add a backing colour if you can see through the paper, laminate and place face down on the table. The student picks up two cards and matches the antonyms.
- \* spelling cards: hold up a card and get the student to spell the antonym

Pages 12-17

These cards can be used as

- \* flashcards: hold up a card and the student can say the antonym
- \* memory game cards: print out two copies and add a backing colour if you can see through the paper, laminate and place face down on the table. The student picks up two cards and matches the antonyms.

Pages 18-21 - Print two copies

- \* Copy 1 Match the Pictures Draw a line to match the picture to the correct word.
- \* Copy 2 Match the Pictures Draw a line to match the picture to the opposite word (antonym).

# Antonyms

Page 22 Write the Antonym

Page 23 - 25

Cut and Paste the Antonym - Cut and paste the correct words next to its opposite

Page 26 - 29

Antonym Puzzles – Print out on white cardstock, cut along dotted lines and laminate. Mix all the pieces and try to put them match the puzzle pieces together again.

Page 30

Word Search – Fill in the blank with the correct antonym and then find that word in the word search.

## What is an Antonym?

Who	†r	do	you	ı thi	nk (	an c	anto	nyn	n is	?	
				- — — -		. <u>—</u> — .		- — —			. — —
				- —		· — — · · — — ·					
						. — — · . — — ·					. — — . — —
Can	ус	ou <sup>-</sup>	thin	k of	` an	у ан	ntor	nym	s?		
				- —		· — — · · — — ·					
				. — — -		. — — · . — — ·					. — — . — —
						. — — .		_ — —	— — –		- <u>—</u> —
				- — — -							





# Antonym

# words with opposite meanings




© Simple Living. Creative Learning























small







white



clean




dirty




closed



open







right way up

happy

out

sad

upside down

in













empty

full



night



closed



day



open



big


clean



black



small



white



dirty



above

front

below

back





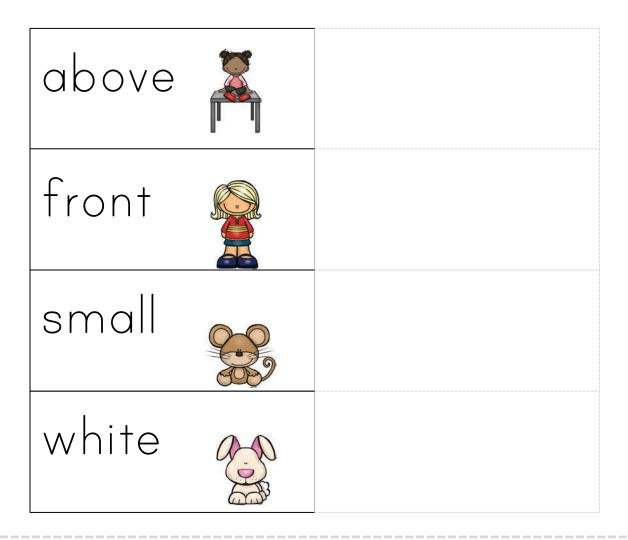


## Write the Antonym

above	front	big	black	clean		
closed	full	happy	day	in		
upside down						

below			 
back			 
small			 
open	<u> </u>		 _ — — — —
empty	<u> </u>		 _ — — — —
out			 
sad			 
white			 
dirty			 
night			 
upside c	down	_ — — — —	 

## Cut and Paste the Antonym



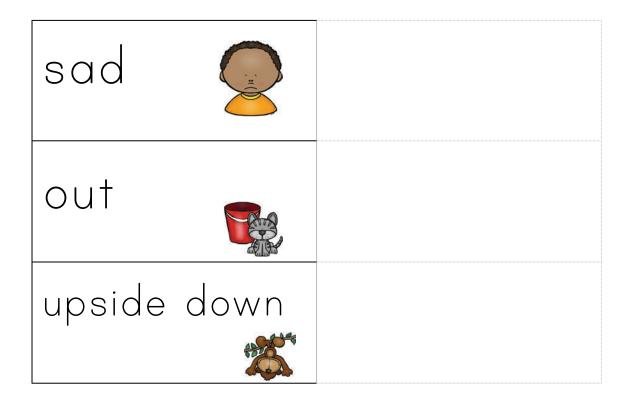
big	below	
white	back	

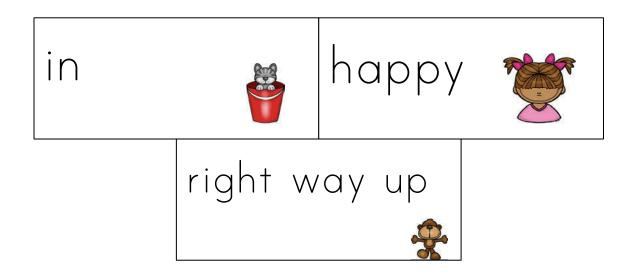
#### Cut and Paste the Antonym







#### Cut and Paste the Antonym






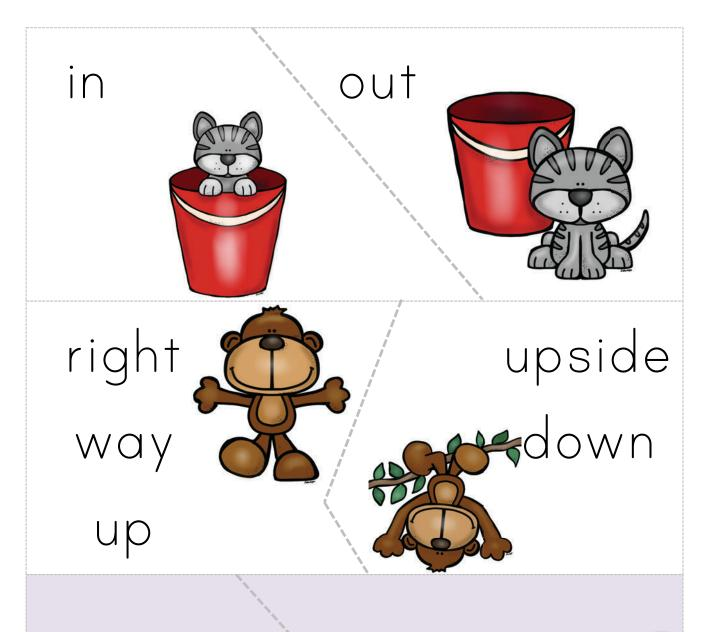


© Simple Living. Creative Learning





© Simple Living. Creative Learning



# ANTONYMS

## Antonym Word Search

Write the antonym and then find it in the word search.

b	а	С	k	g	S	q	U
е	S	†	d	b	У	р	р
-	u	V	Z	†	d	0	S
0	У	n	r	n	У	j	i
W	h	j	†	е	†	V	d
а	d	g	d	С	р	f	е
b	j	h	b	r	m	b	d
d	0	†	q	n	е	р	0
n	а	е	f	W	0	m	W
X	u	S	m	а			n
above big clean day in right w			_	front black closed full happy			  